This article was downloaded by: On: *25 January 2011* Access details: *Access Details: Free Access* Publisher *Taylor & Francis* Informa Ltd Registered in England and Wales Registered Number: 1072954 Registered office: Mortimer House, 37-41 Mortimer Street, London W1T 3JH, UK



## Journal of Macromolecular Science, Part A

Publication details, including instructions for authors and subscription information: http://www.informaworld.com/smpp/title~content=t713597274

## **Electrodeposition of Film-Forming Macroions**

George E. F. Brewer<sup>ab</sup>

<sup>a</sup> Staff Scientist Chemical Engineering Department, Manufacturing Development Center Ford Motor Company, Dearborn, Michigan <sup>b</sup> Coating Consultant, Brighton, Michigan

**To cite this Article** Brewer, George E. F.(1973) 'Electrodeposition of Film-Forming Macroions', Journal of Macromolecular Science, Part A, 7: 3, 709 – 713 **To link to this Article: DOI:** 10.1080/00222337308061165

**URL:** http://dx.doi.org/10.1080/00222337308061165

# PLEASE SCROLL DOWN FOR ARTICLE

Full terms and conditions of use: http://www.informaworld.com/terms-and-conditions-of-access.pdf

This article may be used for research, teaching and private study purposes. Any substantial or systematic reproduction, re-distribution, re-selling, loan or sub-licensing, systematic supply or distribution in any form to anyone is expressly forbidden.

The publisher does not give any warranty express or implied or make any representation that the contents will be complete or accurate or up to date. The accuracy of any instructions, formulae and drug doses should be independently verified with primary sources. The publisher shall not be liable for any loss, actions, claims, proceedings, demand or costs or damages whatsoever or howsoever caused arising directly or indirectly in connection with or arising out of the use of this material.

### Electrodeposition of Film-Forming Macroions\*

GEORGE E. F. BREWER†

Staff Scientist Chemical Engineering Department Manufacturing Development Center Ford Motor Company Dearborn, Michigan

#### ABSTRACT

Ionizable film-forming macromolecules (RCOOH,  $\rm RNH_2$ , etc.) have recently found large-scale application as electrodepositable paints. Using bases or acids as solubilizers, macroanions (RCOO<sup>-</sup>) or macrocations ( $\rm RNH_3^{-}$ ) are deposited from aqueous dispersions on the anode or cathode, respectively. The electric current deposits the paint solids practically free from volatile organics on the outer and inner surfaces of merchandise, resulting in higher corrosion protection at substantially lower cost. Bath droplets adhering to freshly electrocoated objects are rinsed back into the bath by a process involving ultrafiltration. Thus electrocoating is one of the ecologically and commercially most viable paint processes.

<sup>\*</sup>Presented at the symposium on "Emulsion Polymerization" at the 6th Great Lakes Regional Meeting of the American Chemical Society, Michigan Technological University, Houghton, Michigan, June 22-23, 1972.

<sup>&</sup>lt;sup>†</sup>Present address: G. E. F. Brewer, Coating Consultant, 11065 East Grand River Road, Brighton, Michigan, 48116.

Copyright © 1973 by Marcel Dekker, Inc. All Rights Reserved. Neither this work nor any part may be reproduced or transmitted in any form or by any means, electronic or mechanical, including photocopying, microfilming, and recording, or by any information storage and retrieval system, without permission in writing from the publisher.

#### INTRODUCTION

Paint coats are applied to the surfaces of merchandise for the twofold purpose of pleasing appearance and corrosion protection. Spray painting produces very smooth coats of reasonably uniform film thickness on all essentially visible surfaces. Highly recessed surfaces, such as the inner surfaces of automotive rocker panels (Fig. 1), cannot be reached by spray painting.

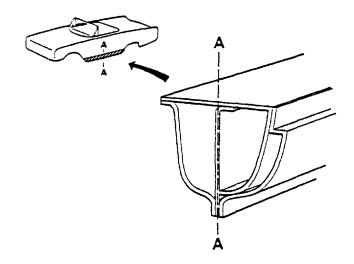


FIG. 1. Rocker panel multichannel structure (schematic).

Dip coating definitely gets paint onto recessed surfaces, but it is difficult to obtain a paint coat of uniform film thickness. Inspection of the inner surfaces of a rocker panel shows heavy paint accumulation at the bottom and extremely thin paint coats on certain other areas. Here, paint solvent—be it water or organic solvent—has washed off the dip paint during the bake cycle. The phenomenon is called "solvent wash" or "reflux damage," and is produced by vapors condensing on relatively cooler and poorly ventilated inner surfaces.

Thus the problem of successful painting and protecting highly recessed surfaces is in reality the problem of the application of paint solids in the virtual absence of volatile solvents.

This can be achieved by use of the electrocoating paint process

which was conceived in the late 1950's and is now being rapidly adopted worldwide. Electrocoated merchandise is available in practically all colors, and it ranges in size from building trusses, automobile bodies, furniture and appliances, to toys and nuts and bolts.

#### ELECTROCOATING MATERIALS

Many leading paint manufacturers have developed proprietary paint formulations which are water dispersable, large ions. Thus, if we symbolize a suitable resin system as "RCOOH," it will become water dispersable when reacted with a base;

 $RCOOH + YOH - RCOO^{-} + Y^{+} + H_{2}O$ 

RCOO<sup>-</sup>, being a macroanion, will seek the anode in an electric cell where it will deposit.

The art of the paint maker has given us electrodepositable resins from practically all desirable resin systems, such as acrylics and epoxies. The aqueous dispersions of these resins in combination with suitable pigments are used as electrocoating baths.

A typical electrocoating bath, as used by Ford Motor Company, contains 8 g resin nonvolatiles, 3 g pigment, <2 g volatile organic matter, and 87 g water.

#### ELECTROCOATING PROCESS

The paint bath is placed in a steel tank, which serves as one electrode (see Fig. 2), or in a plastic-lined steel tank with inserted electrodes. A direct current power source is circuited so that the merchandise to be coated becomes the electrode of the other polarity. Due to the action of the electric current, the paint solids are deposited on the work piece. Such a freshly deposited coat is virtually free from volatile organic matter, since most volatiles remain in the bath. Indeed, the paint solids are so compacted by the electric current that the freshly deposited coat does not show tackiness when touched.

Thus the freshly painted merchandise emerges from the tank coated with an almost dry, water-insoluble coat. Some paint bath droplets adhere to the coat and some of the bath may be carried out of the tank with the merchanidse in the corners or undercuts.

If the merchanidise is now baked, each paint droplet could give rise to an unsightly blemish, and the puddles of bath in corners, etc., could

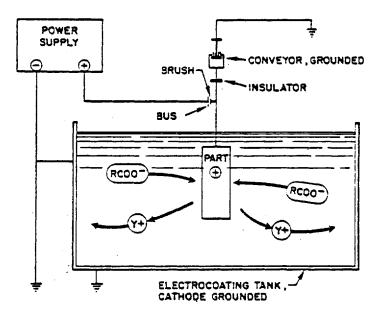
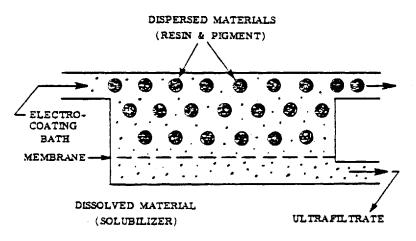
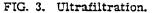


FIG. 2. Electrocoat process energizing system. Y+ is the solubilizer and RCOO<sup>-</sup> is the resin.





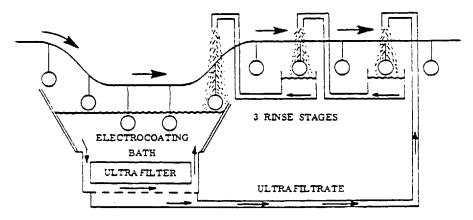


FIG. 4. Closed loop ultrafiltrate rinse.

reduce not only the appearance but also the corrosion protection. However, since the freshly deposited film is water insoluble, the water-miscible bath can be rinsed off with water.

#### RINSE WATER MANAGEMENT

In the 1960s the rinse water from the electrocoating process had to be disposed of through a clearing basin and waste water treatment. Recently, however, the paint solids have become reclaimable and are returned to the bath through a process involving ultrafiltration.

Plastic membranes have been developed with pores so small that they retain macroions and pigments which are the paint solids of the electrocoating bath (Fig. 3).

The clear ultrafiltrate contains usually less than 1% of watersoluble, volatile organic substances.

The electrocoat rinse is then accomplished by use of ultrafiltrate, which cascades over the freshly electrocoated merchandise, flushing the paint solids back into the bath (Fig. 4). This process is sometimes referred to as a "closed loop rinse."

Received for publication October 10, 1972